

URL: https://www.matsuura.co.jp/ E-MAIL: webmaster@matsuura.co.jp

MATSUURA MACHINERY CORPORATION

4-201 Higashimorida, Fukui City 910-8530, Japan TEL: +81-776-56-8106 FAX: +81-776-56-8151

MATSUURA EUROPE GmbH

Berta-Cramer-Ring 21

D-65205 Wiesbaden-Delkenheim, Germany TEL: +49-6122-7803-80 FAX: +49-6122-7803-33

URL: http://www.matsuura.de/ E-MAIL : info@matsuura.de

MATSUURA MACHINERY Ltd.

Gee Road, Whitwick Business Park, Coalville Leicestershire, LE67 4NH, England

TEL: +44-1530-511-400 FAX: +44-1530-511-440

URL: http://www.matsuura.co.uk/ E-MAIL : sales@matsuura.co.uk

MATSUURA MACHINERY GmbH

Berta-Cramer-Ring 21

D-65205 Wiesbaden-Delkenheim, Germany TEL: +49-6122-7803-0 FAX: +49-6122-7803-33

URL: http://www.matsuura.de/ E-MAIL: info@matsuura.de

ELLIOTT MATSUURA CANADA INC.

2120 Buckingham Road Oakville Ontario L6H 5X2, Canada

TEL: +1-905-829-2211 FAX: +1-905-829-5600 URL: http://www.elliottmachinery.com/ E-MAIL: sales@elliottmachinery.com

MATSUURA MACHINERY USA INC.

325 Randolph Ave., St.Paul, MN 55102, U.S.A.

TEL: +1-651-289-9700

URL: http://www.matsuurausa.com/ E-MAIL: info@matsuurausa.com

- Product specifications and dimensions are subject to change without prior notice.
- . The photos may show optional accessories.

This product is subject to all applicable export control laws and regulations



MAM72-52V





Matsuura MAM72-52V

One machine; One solution

Small batch variety, not volume production, is the key to automation success

In 1991, Matsuura introduced the now legendary *MAM72 Series* of 5 axis machine tools, ushering in and defining a new age of unmanned and fully automated CNC machining production. Many decades of world leading CNC automation experience since then has culminated in our latest addition to the range; the *MAM72-52V*. It is an established fact that investors in Matsuura multi-pallet machines produce more work, at a lower operating cost per part, and with significantly reduced operator dependency and associated manpower costs. Hand-built in Japan by dedicated Matsuura engineers, the *MAM72-52V*, like its forebears, will continue to deliver value and profit many years after the initial investment cost is a distant memory.



Matrix tool magazine



Tower pallet system



Swarf removal system



φ520mm MAX. 300kg

Max. Workpiece Size : φ520 × H400 mm


Loading Capacity: 300 kg

X/Y/Z-Axis Travel : 1010 / 540 / 610 mm B/C-Axis Rotation Angle : +30 \sim -125 / 360 deg



5-Axis Vertical Machining Center

Designed into the heart of the machine, and fitted as standard to the MAM72-52V is the proven Matsuura Tower Pallet Stocker System, enabling variable part, variable volume unmanned production with minimal operator attendance



Easy pallet management and scheduling

Continuous operation is made possible by setting all necessary information into the schedule table.

Order or priority of machining can be easily changed to meet production

Pallet reserve, interrupt, priority and repeat can be set for each pallet. Pallet management screen is designed for easy operation and flexible production.



Scheduled operation

Machining operation according to schedule numbers

Interrupt pallet

Prioritizes highlighted pallet number in production schedule

Reserve pallet

Reserves pallets for when unmanned run time is allowed.

Continuous operation

Repeated machining operation on a specific pallet (set as "continuous" pallets)

End Pallet setting

Finishing schedule operation when the machining on the specified pallet is completed

Auto call

Finished pallets are automatically transferred to the work station.

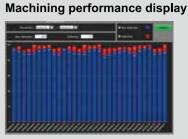
Matsuura OT

Operation monitoring functions — Matsuura loT

Overall operation ratio display Operational state display







Machine availability and performance can be monitored to improve process planning.


- ▶ Performance is monitored to check OEE. * Overall equipment efficiency.
- Data can be output to process data acquisition (PDA) systems.
- * Overall equipment efficiency (OEE) = availability x performance x quality
- * To calculate the "quality" value, an optional feature for automatic measurement/tool breakage detection is required

Operation support function —Matsuura IoT

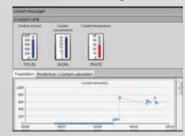
Enhanced automated systems to reduce operator reliance and human errors.

- Monitors all supply systems relating to machine
- Operators are notified if the machine requires
- Current situation and history records can be analysed via a screen.

Operational state monitoring



Coolant monitoring



5-Axis Vertical Machining Center

Expandable and proven Automatic **Tool Changer offers years of** trouble free reliable service, supporting long periods of unmanned machining

Matrix tool magazine

▶ Utilizing a high-speed servo drive, our rigorously tested new design Matrix tool magazines deliver maximum tool storage within a small ATC footprint. Standard tool storage is 330, although a 530 tool storage option is available

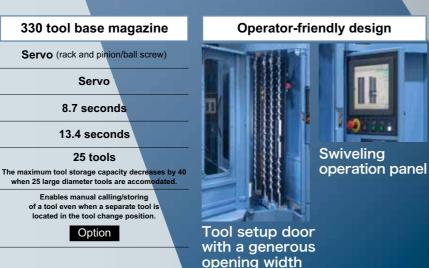
Standard 130tools

Option 170/210/250/290/330tools 370/410/450/490/530tools





Horizontal/vertical axis Drive type Conveyor arm Tool Shortest loading Longest time Large diameter tool Independent tool preparation pot



Tool magazine operation panel

Located conveniently on the Matrix ATC, a tool management touch screen is installed giving total control of ATC functionality, and the status of individual tools. Status at a glance operability such as set-up, editing and confirmation of data for all tools in the magazine as well as tool reset & tool life management can be controlled from this panel.



User friendly tool management screen

Equipped with tool life management as standard,

the unmanned capability of the machine is

- ▶ By creating tool lists you can check and search specific tool data.
- ▶ With the load / unload function you can store tool data on a temporary basis.



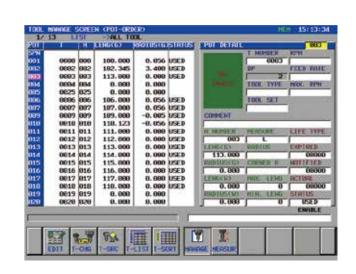
Tool life management

- Time and frequency of usage is updated on the tool table after tool change.
- ▶ Once the current tool life value exeeds the set value a warning is displayed.
- Spare tools can be set using the same T number. A spare tool is automatically selected once a tool's life has expired.

Tool pre-check

Option

- ▶ This function checks that necessary tools are set up before starting machining.
- Prevents alarms and unplanned stops during unmanned operation.



5-Axis Vertical Machining Center

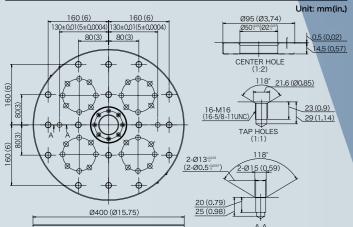
Designed to maximise process efficiency

High speed, unerring accuracy and longevity of sustained performance are assured with our proven 4th / 5th axis design

- ▶ Direct Drive; 4th / 5th high performance motors
- ▶ High accuracy & resolution scale feedback system; installed as standard.



MAM72-52V Pallet Top View



[4th-/5th-axis specifications]

	4th axis (tilting axis)	5th axis (rotating axis)
Feed rate	50min ⁻¹	100min ⁻¹
Allowable cutting torque	373Nm	255Nm
Brake torque	4,150Nm	3,000Nm
Drive system	DD	DD

Unrestricted access to the machining enclosure assures safety and comfort

- ▶ The operator door opens 700 mm wide, which facilitates workpiece setup and maintenance work.
- ▶ Good access to the workpiece and spindle: distance from machine front (oil pan edge) to pallet center: 564 mm, that to spindle center: 134 mm.
- ➤ The height from the floor to the pallet top is 1050mm, enhancing the operator experience when working on set-ups.

① Operator door opening width	700mm
② Distance from machine front to pallet center	564mm
③ Distance from machine front to spindle center	134mm
Height from floor to pallet top	1050mm



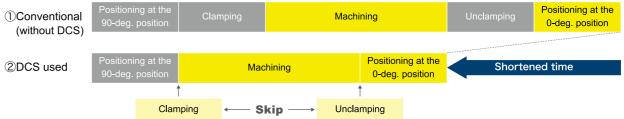
DCS (Dynamic Clamp System)

Patent 4931744

The key to shorter indexing times is the rotating / tilting axes clamp / unclamp time. Matsuura's DCS function is the world's first revolutionary clamping system. It monitors the load level applied to the DD-motor and only clamps the axes when a set load level is exceeded. The axes remain unclamped even during machining as long as the load level is within the pre-set range. This automatic clamp ON/OFF function eliminates unnecessary clamping time, resulting in drastically reduced machining cycle time.

- ▶ Within the set load range: Machining with axes unclamped (clamping/unclamping skipped)
- ▶ Exceeding the set load range: Machining with axes clamped (automatic clamping when the set load is detected)

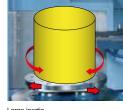
■Light machining



ADC (Automatic Acc. & Dec. Control)

Patent 4748781

The feed-axis (Y/Z/B/C) acceleration and deceleration are automatically tuned according to the workpiece inertia (during ATC operation). This function reduces indexing time by up to 6%.



arge inertia -/B-/C-axis and Z-axis normal cceleration/deceleration)

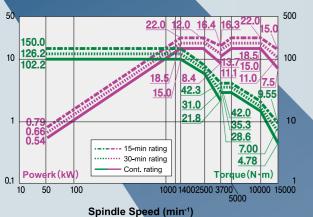


in merua 3-/C-axis and Z-axis optimal eleration/deceleration)

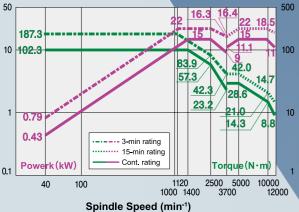
08

5-Axis Vertical Machining Center

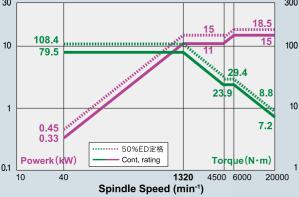
MAXIA Spindles
High Speed,
High Rigidity Spindle



Standard 15000min⁻¹ (15/22kW)



Option 12000min⁻¹ (15/22kW)



Option 20000min⁻¹ (Low: 11/15 kW, High: 15/18.5 kW)

MAXIA Spindles from Matsuura – the pioneers of high speed spindles.

Renowned the world over for their reliability, precision, rigidity & outstanding durability and performance, Maxia is the brand name for Matsuura spindles – the leading technology innovators for HSM spindles.

Equipped with a proven auto-grease lubrication system.

Pursuing ever more reliable and maintenance free technologies, the proven auto-grease spindle lubrication system is a standard feature on Maxia Spindles – delivering maintenance free operation for life.

Reliable Chip Removal

1. Spiral chip conveyor 2sets
Conveying capacity 38L/min

Standard


2. Lift-up chip conveyor with drum Standard filter

Conveying capacity 18.6L/min

3. Large-sized coolant tank
This tank has a capacity of 1,000 liters
suitable for extended unmanned
operation.



insight MAM72-52V [Inside the Machine]



10

5-Axis Vertical Machining Center

Easy Operation

Maximum functionality and optimised performance

MIMS

Matsuura Intelligent Meister System

Reliability Meister

Reduced machine downtime

- Preventive maintenance support function
- Machine recovery support function
- Electronic manual function
- E-mail transmission function

Operability Meister

Hassle-free, simple operation

- Tool setup support
- Workpiece setup support

Thermal Meister

Stable accuracy

- Spindle thermal displacement compensation
- Environmental thermal displacement compensation
- X/Y/Z thermal displacement compensation

Eco Meister

Eco mode

Power savings

- Power cut-off function
- Energy-saving devices installed



Operation Panel

Matsuura G-Tech 31i

(iHMI, 15-inch touch panel type) Usability is drastically upgraded with context-sensitive screen icons and quick screen displays.



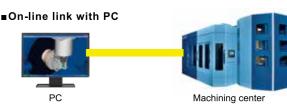
ntelligent System

Collision prevention function

Standard

This collision protection function is developed solely by Matsuura. It prevents machine collisions due to programming or setup errors in automatic operation as well as human errors in manual operations.





The Intelligent Protection System simulates your programmed components (tools, workpiece, fi xtures, etc.) that match the machine model, alerting you to any possible interference or collision before it actually

* Prepare a PC on your side. Contact Matsuura for PC

Synchro Tip + Orbit machining

Simple turning function combining orbit machining and C-axis rotation

Turning processes can also be performed on this machining centre by using synchro tip. Since turning and machining can now be done in one process, no additional setup time is required for the turning process.

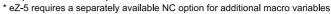
Patent No. 5883535 Option



eZ-5

Advanced 5-axis error measurement and correction

Geometric error correction is essential for multi-axis machine tools.eZ-5 completes measurement using a touch probe and a calibration sphere only within 3 minutes. The high accuracy of the machine is maintained through quick and simple automatic operations.



* An option for schedule operation is available.



Automatic measurement (interactive)

Operators can create measurement programs through interactive inputting or selection without being conscious of macro programs.





13

MAM72-52V Specification / Equipment

[Specification / Equipment]

Standard Machine Specifications

			•
Movement and Rai	nge		
X-axis travel		[mm]	1010
Y-axis travel		[mm]	540
Z-axis travel		[mm]	610
B-axis rotation angle		[deg]	+30 ∼ -125
C-axis rotation angle		[deg]	360
Pallet			
Working surface		[ømm]	400
Loading capacity		[kg]	300
Max. workpiece size		[mm]	φ 520 x H 400
Spindle			
Spindle speed		[min-1]	40 - 15000 (grease lubrication)
Spindle speed chang	e command		S5-digit Direct Command
Type of spindle taper	·		7/24 taper #40 (BT2 dual contact type)
Spindle bearing inne	r diameter	[\$\phi\$ mm]	80
Max. spindle torque		[N·m]	150/1400min ⁻¹
Feed Rate			
Rapid traverse rate	X/Y/Z	[mm/min]	60000
	B/C	[min-1]	50/100
Feedrate	X/Y/Z	[mm/min]	1 - 60000
	B/C	[min-1]	50/100
Automatic Tool Ch	anger		
Type of tool shank			JIS B 6339 tool shank 40T
Pullstud			JIS B 6339 pullstud 40P
Tool storage capacity	/	[pcs]	130(Matrix magazine: 330-tool base)
Max. tool diameter ([\$\phi mm]	80
(隣接工具なし)	[ømm]	150 Storage locations are restricted.
Max. tool length		[mm]	350

Number of pallets		15 (Tower pallet system)	
Power Sources			
Electrical power supply	[kVA]	91 (depends on the optional features)	
Power supply voltage	[A]	AC 200/220±10% Transformer required for a voltage other than above	
Power supply frequency	[Hz]	50/60±1	
Air pressure to be supplied	[MPa]	0.54 - 0.93	
Tank Capacity			
Hydraulic unit tank	[L]	40	
Coolant tank	[L]	1000	
Oil cooler tank	[L]	22 (total capacity:26)	
Machine Size			
Machine weight	[kg (lb.)]	20400(44880)(PC15/130ATC)	
NC System			
Control System	_	Matsuura G-Tech31i	
Standard Accessories			
AD-TAP function		IPC function	
Auto grease supply unit for feed axes		Spiral chip conveyor	
Lift-up conveyor (scraper, drum, s	spiral, water sol)		
M-code counter (9kinds)		Standard mechanical tool and tool box	
Machine color paint		Levelling pads and bolts	
Scale feedback for B/C			
Spindle thermal displacement cor	mpensation		
MIMS (Matsuura Intelligent Meist	er System)		
DD Motor for B/C		Intelligent Protection System	
Spindle runhour meter		Automatic operation runhour meter	
* 2 years spindle warranty			

List of Fittings

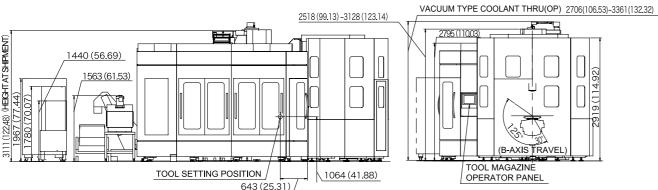
Max. tool mass

Spindle	:	
15000min ⁻¹ (BT40 grease lubrication)		C
12000min ⁻¹ (BT40 grease lubrication)		
	w] 15/22	
Max. spindle torque [N	m] 187	
20000min ⁻¹ (BT40 grease lubrication)		
Spindle motor output [k	W] Low:11/15, High:15/18.5	
Max. spindle torque [N	m] 108.4	
ATC		
130tools(Matrix magazine, 330-tool base)		C
170/210/250/290/330tools(Matrix magazine,	,	
370/410/450/490/530tools(Matrix magazine,	530-tool base)	A
APC		
PC15(Tower pa ll et system)		C
PC1 APC auto door		
High Accuracy Control		
Scale feedback X-/Y-/Z-axis		
Coolant		
Vacuum type coolant through A 7MPa		
Vacuum type coolant through A 14MPa		
Vacuum type coolant through C 2MPa		
Vacuum type coolant through C 7MPa		A
Coolant flow checker		
Mist separator (without fire damper)		
Mist separator (with fire damper)		
Coolant temperature controller with 100-liter tank (separately installed, small size)		
Coolant temperature controller with 200-liter tank (separately installed, large size)		
Coolant temperature controller with 350-liter tank (separately installed, large size)		
Ceiling shower coolant		
Automatic Measurement, Tool Breaka	•	
I.p.measure/auto.centering (optic,blum,matsuura macro)		
I.p.measure/auto.centering (optic,blum,blum macro)		
I.p.measure/auto.centering(blum macro only)		
I.p.measure/auto.centering (optic,renishaw,matsuura macro)		
p measure/auto centering (optic.renishaw.re	nishaw macro)	

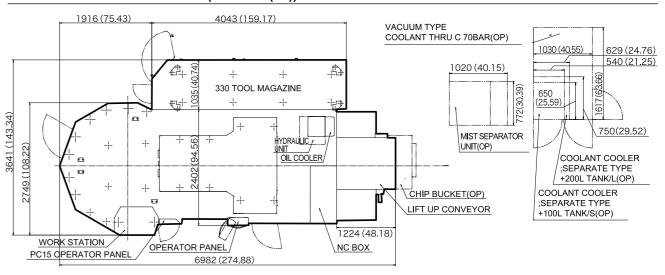
	○:Standard ▲:Option	
I.p.measure/auto.centering (renishaw macro only)	A	
Tool breakage / fully automatic tool length measurement (touch)	A	
Tool breakage / fully automatic tool length measurement (laser, blum)	A	
Tool breakage / fully automatic tool length measurement (laser, renishaw)	A	
External tool breakage (for matrix magazine, touch)	A	
Safety Device		
Automatic fire extinguisher	A	
Swarf Management		
Lift-up conveyor (scraper, drum, oil sol)	A	
Chip bucket	A	
Chip removal air blow	A	
Workpiece deaning gun (Main unit side)	A	
Workpiece deaning gun (APC side)		
Operation/ Maintenance Support		
Eight additional M functions	A	
Spindle load monitoring function		
Weekly timer	A	
3-Color signal light (red, yellow, green from top)	A	
100 VAC outlet 3A	A	
Movable manual pulse generator	A	
Tool pre-check function	A	
eZ-5 (with calibration sphere)	A	
eZ-5 (without calibration sphere)		
eZ-5 schedule operation support	A	
Pressure supply system for fixtures (pallet through)	A	
Rotary wiper (air type)	A	
Rotary wiper (electric type)	A	
Operation monitoring functions -Matsuura IoT	A	
Processing Support		
Synchro tip + Orbit function	A	
Optional Package		
High-speed, High-precision Package	A	
5-Axis Package	A	
High-speed, High-precision / 5-Axis Package	A	
Value Package	A	

[Front View]

[Left Side View]

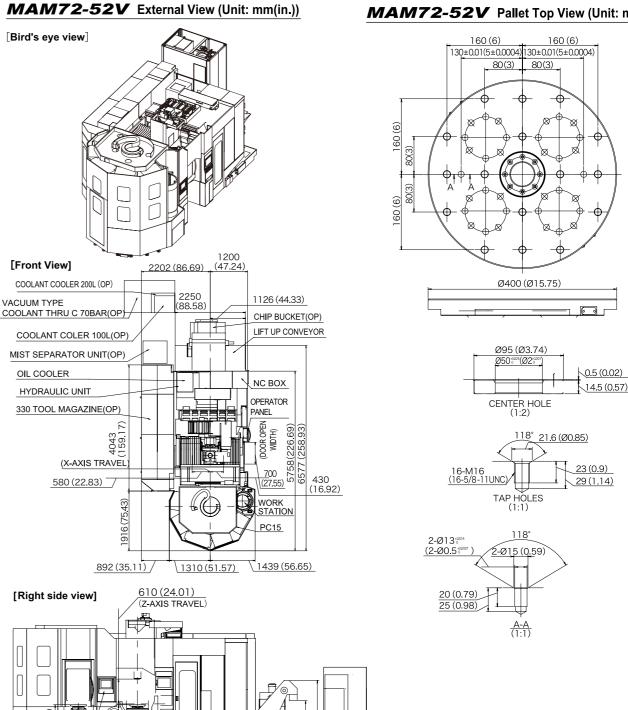


MAM72-52V Floor Plan (Unit: mm(in.))



MAM72-52V Pallet Top View (Unit: mm(in.))

15



1150 (45.27) 1650 (64.96)